







18th -19th December 2021

Theme: Current update on Whole Body Imaging

Organized by

Rajasthan State Chapter of IRIA

CALL FOR
PAPER AND POSTER
PRESENTATIONS

Exciting prizes for best Scientific Oral Paper and Best E-poster Presentation





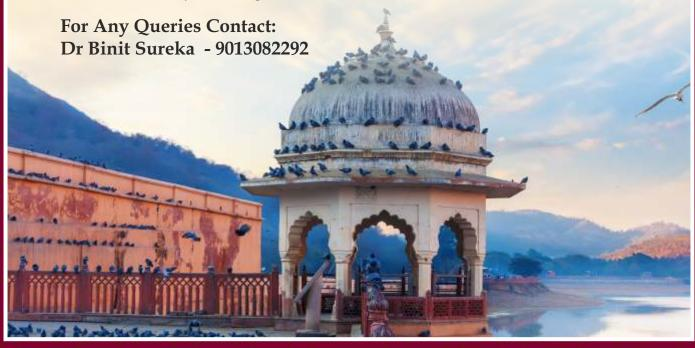


Scientific Oral Paper

- 1. Registration of first author for this conference is mandatory.
- 2. Deadline for submission is 12th December 2021.
- 3. Authors of Papers will be required to send the power point presentation on acadiriarasthan@gmail.com

Guidelines for Paper Submission:

- 1. Oral Paper Presentation must be in English.
- 2. Name of the presenting author to be followed by names of co-authors, Departments and Name of Institution.
- 3. The presentation should be structured as follows: Background, Aims and objectives, Materials and Methods, Results, Conclusion, Advances from the study / Contribution to the existing literature.
- 4. All presentation should be prepared on Microsoft 2007 Power Point or later version (10slides).
- 5. Each presentation will be for 5 minutes and 2 minutes for discussion.
- 6. One oral paper presentation for one candidate.
- 7. Attractive prizes to top three and certificates to all.
- 8. E-mail should be send under the subject of the e-mail for Oral Paper. If you are registered, please proceed for sending Free Paper on Email id: acadiriarajasthan@gmail.com







Scientific / Educational E-Poster

- 1. Only registered delegates are allowed to send e-posters.
- 2. Deadline for submission is 12th December 2021.
- 3. Authors of posters will be required to send on the Email Id : acadiriarajasthan@gmail.com
- 4. E-posters once submitted cannot be modified or changed.
- 5. These posters are to be submitted in .ppt or .pptx format using Microsoft 2007 power point or later version only.
- 6. Maximus size of the file should not exceed 25 MB.
- 7. Presentation should be of maximum 10 slides Slide background should be black / blue only. Case series or spectrum of cases on a particular topic will only be considered for Educational exhibit E-poster. Complete worked up Case reports will also be accepted.

 For Educational Poster Learning Objectives, Background, Imaging Findings, Conclusion, References, Author Information

 For Scientific Poster Purpose, materials and Methods, Results, Conclusion, References, Author Information
- 8. Multiple presentations by candidates can also be uploaded.
- 9. If you are registered, please proceed for sending e-poster on Email Id:acadiriarajasthan@gmail.com

For Any Queries Contact:
Dr Binit Sureka - 9013082292






WELCOME ADDRESS

Dear Colleagues,

Welcome to the grand announcement of the Annual Conference of the Rajasthan Chapter of IRIA which is going to be held on 18th and 19th of December on Virtual Platform. We had held the midterm CME in October in an offline format and were hoping for a similar exercise this time but due to apprehensions of increasing Covid cases, it was decided, in the wider interest, to go ahead with the virtual conference this time. We understand that the spirit of the personal touch and contact is missing in virtual sessions but at the same time it ensures wider participation of people from the whole of Rajasthan. It's our endeavour to bring new talent to this forum along with the veterans so that the conference gets a flavour of experience with exuberance. With these thoughts, I invite you all to this academic feast to enjoy every moment of the conference.

This Annual Conference is a theme meeting on "Current update on Whole Body Imaging." The scientific Programme is formulated keeping the needs of all practicing radiologists and will include lectures pertaining to Diagnostic as well as Interventional Radiology. Breast workshop on Biopsy techniques on Day 1 followed by Residents Oral paper and poster presentations with attractive prizes will encourage residents to showcase their research to a wider audience.







SCIENTIFIC PROGRAMME

Day 1:18th December 2021, Saturday

Breast Workshop 2-4 PM (Stereotactic and Vacuum Assisted breast biopsy)

> Dr Smriti Hari, AIIMS Delhi Dr Meenu Bagarhatta, SMS Jaipur Dr Ekta Dhamija, AIIMS Delhi

Resident paper and poster presentations 4pm onwards

Exciting prizes for best Scientific Oral Paper, Case reports and **Best E-poster Presentation**

> For Any Queries Contact: Dr Binit Sureka - 9013082292





SCIENTIFIC PROGRAMME

Day 2:19th December 2021, Sunday

MUST KNOW FOR RESIDENTS		
Time	Торіс	Speaker
9:00-9:15am	ALARA Principle in Imaging	Dr Kushal Gehlot
9:15-9:30am	Impact factor and Research Metrics	Dr Binit Sureka
	NEUROIMAGING	
9:30-9:50am	MRI in posterior fossa brain tumors	Dr Rambir Singh
9:50-10:10am	Imaging in cerebral venous sinus thrombosis	Dr Sarbesh Tiwari
10:10-10:30am	Neurointerventions: When and how?	Dr Madan Mohan Gupta
FETAL IMAGING		
10:30-10:50am	USG guided fetal interventions	Dr Rajaram Sharma
10:50-11:10am	Early pregnancy dating scan	Dr Renu Sharma
11:10-11:30am	Early pregnancy failure – pearls and pitfalls	Dr Gulab Chhajer
GI IMAGING		
11:30-11:50am	Ultrasound of Intra-abdominal inflamed fat	Dr Subhash
11:50-12:10p m	Neuroendocrine tumors and role of NM in diagnosis	Dr Rasna Shukla
	PEDIATRIC IMAGING	
12:10-12:30p m	Micturating Cystourethrography (MCU)	Dr Anu Bhandari
12:30-12:50p m	Approach to neonatal jaundice	Dr Taruna Yadav
1:00-1:30p m	INAUGRATION SARASWATI VANDANA	
INTERVENTION RADIOLOGY		
1:30-1:50pm	IR – Radiotherapeutics added to Diagnosis	Dr Naresh Mangalhaara
1:50-2:10pm	Imaging and Interventions in Budd Chiari Syndrome	Dr Pushpinder Khera
2:10-2:30pm	Imaging and Interventions in hemoptysis	Dr Abhishek Gupta
2:30-2:50pm	Imaging and Interventions in head and neck emergencies	Dr Pawan Garg
2:50-3:10pm	Hemorrhagic stroke – diagnosis and IR priciples	Dr Sitaram Barath
CHEST IMAGING		
3:10-3:30pm	HRCT in diffuse lung diseases	Dr Jyotsna Sinha
MUSCULOS KELETAL IMAGING		
3:40-4:00pm	MRI knee in non-traumatic pathologies	Dr Parul Gupta
4:00-4:20pm	Musculoskeletal interventions – when, where and how?	Dr Gaurav Sharma
4:20-4:30pm	BREAK	
CARDIAC IMAGING		
4:30-4:50pm	Imaging in congenital heart disease	Dr Rengarajan
4:50-5:10pm	CT coronary angiography – current scenario	Dr Suman Singhal
5:10-5:30pm	Cardiac CT – linteresting cases	Dr Ritu Agarwal
VALEDICTORY FUNCTION		






Patron



Dr. K.D. Mendiratta

Rajasthan State Chapters



Dr. Zafar M RafiquePast President



Dr. Meenu BagarhattaPresident




Dr. Subhash TailorPresident Elect



Dr. Jeevraj SinghSecretary



Dr. Rajkumar ChaudharyVice President



Dr. R.P. Meena Vice President



Dr. Anand GuptaJoint Secretary



Dr. Piyush GoyalJoint Secretary



Dr. Jai ChowdharyTreasurer





Central Council Members



Dr. Binit Sureka



Dr. Jahangir





Dr. M.P. Goyal Dr. Rambir Singh

State Council Members



Dr. Deepak Agarwal



Dr. Kushal Gehlot



Dr. Lokesh Goyal



Dr. Mitesh Gupta



Dr. Mukesh Gupta



Dr. Navneet Gupta

State Raksha Coordinator



Dr. Naima Mannan

State Webinar Coordinator



Dr. Madhu K. Singhal Dr. Lokesh Goyal

State Yuva Coordinator



State Shakti Coordinator



Dr. Neha Agarwal

State Samrakshan Coordinator



Dr. Renu Sharma





Organising Committee

Patron

Dr. K.D. Mendiratta

Treasurer

Dr. Jai Chowdhary

Scientific Committee

Dr. Anand Verma

Dr. Hemant Mishra

Dr. R.P. Bansal

Dr. Anu Bhandari

Dr. Rajkumar Yadav

Dr. Binit Sureka

Dr. Vinod shah

Dr. Mala Udawat

Dr. N. C. Sharma

Dr. Dilip Sankhla

Dr. Pushpender Khera

Dr Riddhima

Dr Kirti Rana

Dr Sangeeta Saxena

Dr. Pradeep Parakh

Dr. Gyan Mathur

Dr. Vinod Gupta

Dr. D. S.Naruka

Dr. S. K Agrawal

Dr. R.L. Tambi

Dr. Sharad Gupta

Organising Chairman

Dr. Meenu Bagarhatta

Organising Secretary

Dr. Jeevraj Singh

Oral Paper

Dr. Usha Jaipal

Dr. Rajkumar Chaudhary

Dr. Binit Sureka

Dr. Kirti Rana

Dr. Sangeeta Saxena

Dr. Kushal Gehlot

Dr. Anu Bhandari

E-Poster

Dr. Madhu K. Singhal

Dr Binit Sureka

Dr. Anu Bhandari

Media & Public Relation

Dr. Navneet Gupta

Dr. Mukesh Gupta

Online Platform Co-ordinator

Dr. Kartikeya



